

HANDER HANDBOOK

Everything you need to know for your program with Wilderness Trek

2023 SEASON

Table of Contents

1	Where to Start
2	The Basics
5	Leader To-Do List
6	Packing List
8	The Flybook Registration
12	FAQ Sheet
17	Attachments *must be completed Doctor's Release Form Group Roster

Where to Start

Welcome to the Wilderness Trek Family!

- Our hope is that this Leader Packet will help you along in all aspects of preparing you and your group for your Wilderness Trek program start to finish.
- If you haven't already-start promoting the program. If you would like promotional handouts, pictures, etc. please email <u>Mike</u> and we will get those to you promptly.
- Once the program starts gaining interest, we suggest that you <u>create a group roster</u>. Try to get commitments no later than <u>April 15th</u>. This will make your job as the group leader easier, and this will allow the Wilderness Trek team time to make sure all paperwork is sorted out, the correct accommodations are made for your students, and will allow your students time to prepare for the program. For your convenience, a group roster form is included in this packet. Send the group roster in to Mike at your earliest convenience (only include committed individuals). We ask that participating high school students meet one of the following requirements: are a freshman in high school or are 14 years old by the program start date.
- As people commit, please **give them a Student Handbook** (attached separately). The Student Handbook contains everything a student needs to know and complete prior to arrival (this will hopefully cut down the amount of questions you receive from your group). We suggest that you send out reminders to complete the "tasks" as the trip approaches. Don't forget that if you are participating you must complete these tasks too!
- Once students have committed, **invite them to The Flybook registration**. More information for this is found under "The Flybook Registration" section.
- <u>Please arrive at our Basecamp location at 3pm</u> on your arrival day. This allows us time to do a proper orientation and get your group ready to hit the trail the next day. If you are not able to arrive at this time, please let Mike know so he can arrange for a different schedule.
- Check out the leader to-do list for more actions that need to be completed before your program with Wilderness Trek.

If you are traveling by vehicle with your group, you will be asked to <u>provide your own</u> <u>transportation</u> to and from the trailhead. You will also be responsible for hauling your own personal luggage and backpacking gear that is provided by Wilderness Trek to and from the trailhead.



The Basics

About Wilderness Trek Christian Camp

Wilderness Trek provides faith-based wilderness experiences. We are a backcountry guide service dedicated to leading people spiritually and physically through wilderness areas. Since 1976 we have guided over 30,000 teens and adults to become better disciples and leaders through multi-day backcountry experiences.

What are the Key Elements of a Wilderness Trek Program?

There are 4 main elements of Wilderness Trek you will experience while on your program. No matter if you are canyoneering in Utah or backpacking in New Mexico or Colorado, these elements never change.

Grow: Every program we provide will give you opportunity to grow your faith and your skills. Nature is the best place to walk with God and discover God's purpose for your life.

Connect: You will connect with God, God's creation, other people, and your own journey.

Experience: You will have an experience of a lifetime and will experience God's creation. Each program is filled with fascination and excitement.

Challenge: Every program is designed to challenge our spiritual and physical norms and get our faith out of stagnation.

Safety - Our #1 Concern

Wilderness Trek makes every effort to ensure the safety of each individual. But, Wilderness Trek offers a range of outdoor experiences with a certain element of risk. The staff is current in Wilderness First Aid or Wilderness First Responder. The staff follow accepted practices of wilderness safety and constantly review every situation to improve response procedures. They also carry GPS devices with them in case of emergency. For our climbing excursions, gear is routinely inspected and our climbing and rappelling guides are certified in the necessary certifications for those activities.

The Area/Conditions

The Wilderness Trek base camp is located in the Sangre de Cristo range of the Southern Rocky Mountains of northern New Mexico. Our prgrams take place in the Santa Fe National Forest, Carson National Forest, Great Sand Dunes National Park, and San Isabel National Forest. Elevation can range from 7,200 ft to 14,000 ft. The air is generally dry and crisp but there can be a lot of variation of weather, even in the summer. Temperatures can range from 30's overnight (depending upon elevation of campsite) to the low 90's mid-day. Rain comes and goes frequently in the summer (typically starting in July), so a rain jacket is necessary. We will be hiking in rocky terrain, so boots with ankle support are encouraged. We are also in black bear country, so we will be taking precautions and educating participants on proper practices such as using bear boxes on our property, and using bear hangs in the Forest and Wilderness areas. Additionally, our staff carry bear spray on overnight backpacking trips.

The Physical Demands

The Wilderness: Not all, but many programs through Wilderness Trek are full on Wilderness immersion trips that may be book-ended with the comforts and privileges of indoor living and fun camp activities. When you are "on trail," all you have is the support of your team and the life you carry on your back. Prepare to "rough it" -- no shampoo or body wash, no mirrors or plumbing; just sleeping in the mountain air and doing business in the dirt. Life on the trail is a beautiful thing and a once in a lifetime experience for some. We want to prepare you to mentally to enjoy your program.

Elevation: People feel the physiological effects of altitude in various ways, including headache, nausea, and increased respiration and difficulty "catching your breath". In most cases, it will just feel like you are a bit out of shape. We combat the effects of altitude by asking students to **start hydrating before you arrive** at Wilderness Trek and continue to hydrate well during your stay. We also recommend that you prepare physically for your trip by keeping active at home. It is a good idea to do extra running or walking in preparation for your program. Elevations can range from 7,200 to 14,000 ft. Be prepared to feel the effects of the higher altitude/lower air pressure. Prepare to stay well hydrated and eat plenty of food.

Backpacking with Wilderness Trek: Pack weight, depending on the type of program and length of stay, can be 30-50lbs., or up to about a third of your body weight. We provide all of the backpacking gear, so we can provide the optimum comfort for your program. However, as much as we can work to make the pack fit your frame and show you how to distribute weight properly, backpacking is an inherently challenging activity. You may be hiking multiple miles and gaining 1,000' to 4,000' in elevation during a day's hike, all while carrying your home on your back. Backpacking exemplifies simplicity and caring for your community to a T, and those tasks are not easy and do not always come naturally to our society of class and comfort. Challenge will be complemented and contrasted with fun activities, relaxing conversation by the fire, and stargazing in the vast wonder of creation we call our home for the night. There is nothing better than being challenged personally, growing as a group, and being worn down physically during the day, then peeling off your socks and kicking back while eating the tastiest trail meal prepared by your friends.

What Does Wilderness Trek Provide?

- Backpacks
- Group Shelters
- Foam Sleeping Pads
- Sleeping Bags
- Tents

- Hand Sanitizer & Trowel for Backcountry Restroom Purposes
- Cooking Equipment
- Stoves & Fuel
- Food: Both at Basecamp & on Trail (some snacks provided)
- Curriculum & Experience

Note about Personal Gear: You may bring any of the above items if you desire to. Our staff will assess your gear during orientation to see if it will be suitable for the program. If it is not, we will provide you with our gear.

How to Be Comfortable in the Backcountry

Layering: This is one of the best things you can do for yourself, take it from us! Your body temperature will fluctuate as you hike, rest, and relax at basecamp. We recommend layering as follows: short-sleeve, light weight long sleeve, mid-layer(such as a quarter-zip pullover), a warmer layer(like a puffy), and finish it off with a waterproof rain jacket. (Water-proof is not the same as water resistant). For your bottom half we recommend having a pair of shorts and a pair of long pants. If you are more likely to get cold, a pair of long underwear is nice to have for cold evenings and mornings.

Footwear: Bring two pairs! One pair for hiking with high ankle support, are preferably waterproof, and are worn in. And another pair of lightweight sandals or tennis shoes to wear around your tent and camp for the day that allow your feet to breathe.

Hygiene: Little comforts are nice while you are roughing it. Bring a toothbrush and some toothpaste and we will show you how to brush your teeth in the backcoutnry. Baby wipes are nice for "freshening up" after a long day of hiking. Ladies, bring feminine products just in case! Our female guides can help you with any questions you have while you are out there.



Please do not pack these items for your Wilderness Trek Program:

- Knives or other weapons
- Explosives/fireworks
- Electronics (laptops, game counsels, etc.)
- Tobacco products

- Vapor smoking devices
- Alcohol/drugs
- Firearms

In Regards to Cellphones: Wilderness Trek cannot keep you from bringing your cellphones, but we highly encourage group leaders to take them up until the program is over and assign an adult to take photos for everyone. We want your time here to be devoid of distractions.

Leader To-Do List

Reserve Your Spot: Talk with Mike to schedule your group program. You will be asked to sign a contract and pay the initial 15% deposit. *5% is added to you deposit per trail group you have.
Sign Yourself & Students Up: Once students sign up - 1) give them the Student Handbook 2) invite them to fill out their profile and sign their waiver on The Flybook. Do the same for yourself. DUE 2 WEEKS PRIOR TO YOUR ARRIVAL 3) Collect and scan all Doctor Release forms to mike@wildernesstrek.org
<u>Pay 2nd Deposit by March 1st</u> : This will be another 15% deposit, or greater depending on how many trail groups you have.
<u>Doctor's Release Forms:</u> Send all student's Doctor's Release forms to mike@wildernesstrek.org (attached in this packet & in the Student Handbook). If privacy is an issue, students also have the option to send their form directly to Mike. <u>DUE 2 WEEKS PRIOR TO YOUR ARRIVAL</u>
Pay remainder of balance: DUE 2 WEEKS PRIOR TO YOUR ARRIVAL
Certificate Of Insurance naming Wilderness Trek Christian Camp as additionally insured: We need a copy of the Additional Insured Endorsement from your policy emailed or mailed in. The address for Wilderness Trek is 1003 Shell Ave Midland, TX 79705 DUE 2 WEEKS PRIOR TO YOUR ARRIVAL *If your group is not a part of a formal organization such as a church or school, disregard this element.
<u>Sexual Abuse Awareness Training</u> : for anyone 18+ if you will be at our basecamp location in Glorieta, NM. If your leaders have already completed a training you can send us the certificate or we can send them our online training. This training will be an additional \$5/person. <u>DUE 2 WEEKS PRIOR TO YOUR ARRIVAL</u>
Background Check: for anyone who is or will be 18+ on the day you arrive. This is necessary if you will be at our basecamp location in Glorieta, NM. If you have this on file we will accept that or we can run a background check for an additional \$10/person. DUE 2 WEEKS PRIOR TO YOUR ARRIVAL

The Packing List

FOR TRAIL:

	T-Shirts - NON-COTTON -Light colored t-shirts are preferred as they retain less heat. For trail use a minimum of
	two is suggested.
	Shorts - Bring at least one or two pairs that are longer for wearing while in a climbing harnesses
	Underwear - One for each day or less, preferably non-cotton
	Socks - Wool/non-cotton! (3 pairs is sufficient for a week on trail)
	Rain Gear - A rain jacket is <u>necessary</u> and rain pants are nice to have. <u>Water proof</u> , not water resistant
	Hiking Boots - The area is rock, so broken in high top boots are preferred. Durable running shoes are okay. A
	thick sole will keep your feet more comfortable. Waterproof footwear is preferred. Do not bring "slick soled"
	shoes such as Vans or Converse to hike in.
	Camp Shoes - Sandals, Crocs or other lightweight shoes can be worn around the campsite, but not for hiking
	Lightweight Jacket or Long-sleeved Shirt - A fleece is nice for cold nights/mornings
	Warmer Jacket/Puffy
	Stocking Cap/Beanie - Helps with cold nights and mornings
	Long Pants - One pair is enough. Don't bring jeans or heavy cotton. Lightweight synthetic fabrics are best
	Base Layer - Synthetic long underwear
	Water Storage - at least 2 Liters of water storage. (1 nalgene=1 liter) Camelbak's are also a good option
	Flashlight or Headlamp - Bring extra batteries
	Sunglasses
	Sunscreen, Chapstick, Bug Repellant
	Bible, Notebook, & Writing Utensil
	Medications - NOTE: All doctor prescribed medications must come in the prescription bottle with directions. We
	do not take up or give out meds.
	Daypack - For excursions without our heavy packs (must be small enough to pack away) in your large backpack
	Extra snacks - Wilderness Trek provides all of the meals, but you are welcome to bring snacks if desired. TOTAL
	WEIGHT OF SNACK FOOD MUST REMAIN UNDER 2 POUNDS
	Backcountry Restroom Items - Toilet Paper, 5-6 sandwich sized ziplock bags, 1 (1 gal) ziplock bag / ladies bring
	feminine products
	Gallon Ziploc Bags (Multiple) - good for packing your clothes in your backpack
	Heavy Duty Trash Bag - for a backup rain cover for your backpack
	Personal Plate, Bowl, Cup, and Eating Utensils - something not too heavy or fragile
<u>F</u>	OR BASECAMP (Not on the trail)
	Toiletries :
	Towel - for showering
	Twin Size Bedding & Blankets or Personal Sleeping Bag (a sleeping bag will be provided if you do not have these
	Pillow (optional) - Wilderness Trek doesn't provide pillows
П	Casual Clothes & Shoes

FOR PACK 'N PADDLE'S:

From our friends at New Mexico River Adventures:

One of the most common questions we receive at New Mexico River Adventures is, "What should I wear?" The best bet for staying comfortable in the cooler times on the river is to wear as much synthetic clothing as possible. During spring time and high runoff, we recommend that our guests wear a bathing suit under the provided wetsuit and splash gear. If you prefer to skip the wetsuit, capilene or polypropylene long underwear on top and bottom is the best bet along with fleece on the colder days. In the height of summer, swim trunks and a t-shirt or rash guard work really well. We do wear helmets on most of our trips and some people find that a baseball caps offer further sun protection underneath. One of the most important aspects of what to wear rafting is footwear. All of our guests are informed that flip flops are a no-no and we prefer if you wear aqua socks, any sandal with a heel strap or an old pair of tennis shoes.

We do offer hats, shirts, water, sunscreen and water shoes for sale if you have left any of these items at home. We look forward to seeing you! Most of our guests love to bring a waterproof camera along on the trip. Many brands come equipped with an elastic strap that can hook onto the top latch on your lifejacket, making it easy to access throughout the trip. We do not recommend bring non-waterproof cameras or phones on the river with you. New Mexico River Adventures has a private photographer that will snap your hilarious expressions as you come through the last rapid and are available for purchase once you are back at our headquarters.

WHAT TO BRING

- Sunscreen
- Water bottle
- Sturdy shoes such as sandals with a heel strap, tennis shoes or aqua socks/water shoes NO FLIP-FLOPS
- Hat-We do wear helmets on most of our trips, but a baseball style works under the helmet
- Most people wear a t-shirt and shorts
- Change of clothes for after the trip
- If you get cold easily or your trip is in the spring, it is a good idea to bring long underwear and/or a
 fleece
- Any medication you may need
- A gratuity for your guide if you see fit (Typical is \$5/person) *This is encouraged.
- A GREAT ATTITUDE AND BE READY TO HAVE SOME FUN!!

Please note that if you are participating in a Pack & Paddle you will have anywhere from a 1 to 2.5 hour drive from the trailhead of the area you are hiking to the NMRA headquarters located in Rinconada, NM. Once the trip is over you will then have a 1.5 hour drive back to Wilderness Trek's basecamp.

If you are also backpacking with us at Wilderness Trek, bring these clothing articles in addition to what is required for backpacking, as these will get wet!

The Flybook Registration

Payments-Profiles-Paperwork

The Flybook is the software we use to collect all payments and collect the waivers. As the leader of the group you will receive the link for this. It is your responsibility to invite the students to the reservation so they can fill out the waiver and create a profile for themselves.

For payments you can either:

- 1) Collect payments yourself and pay in bulk with a check **PREFERRED METHOD***
- 2) Assign your students a payment amount as you invite them so they can pay with a credit card

Please note that there are processing fees that are included in your balance that need to be accounted for if paying with a credit card

Payments can be submitted by:

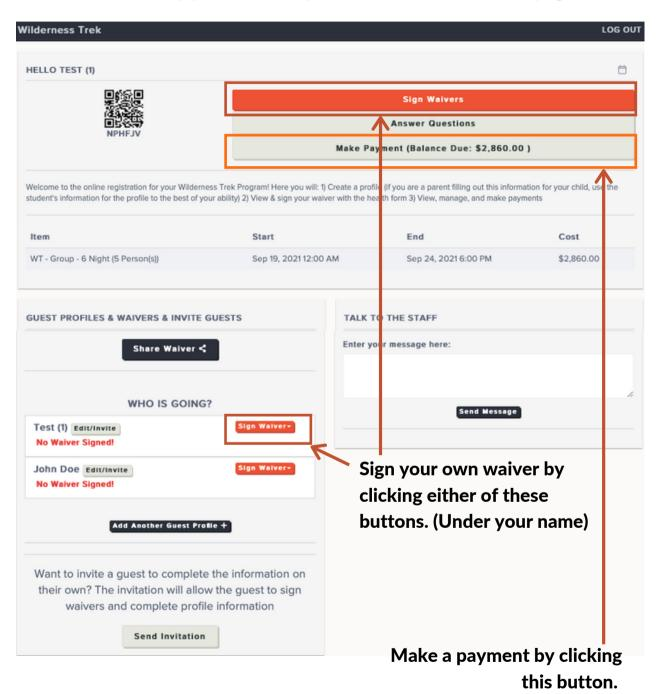
- 1) Check **PREFERRED METHOD*** mailed to Wilderness Trek, 1003 Shell Ave, Midland, TX 79705
- 2) Card Pay on your registration, but you will be charged a 3% CC Processing Fee

IMPORTANT: Everyone who is participating **MUST** be invited to the registration. If they are not registered in The Flybook, they will not be allowed to participate in any Wilderness Trek Programs.

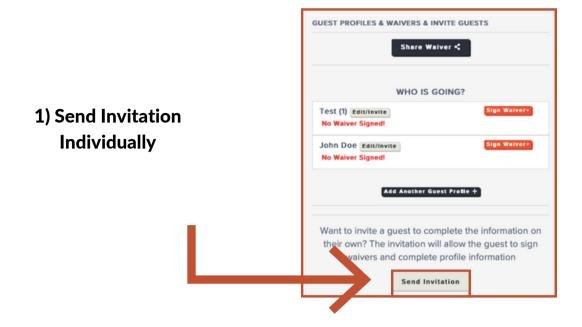
Registering Includes:

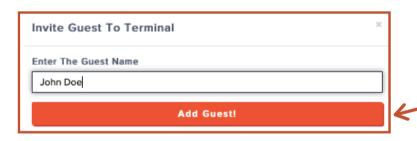
- 1) Filling out 100% of the Profile Information
- 2) Filling out 100% and Signing the Waiver & Health Form

When you access your reservation through the confirmation email, this is the page you will be taken to. Your reservation code is unique to your group. This page gives you an overview of who is registered, who has signed their waivers, and you payment status. Only you, the Group Leader, has access to this page.



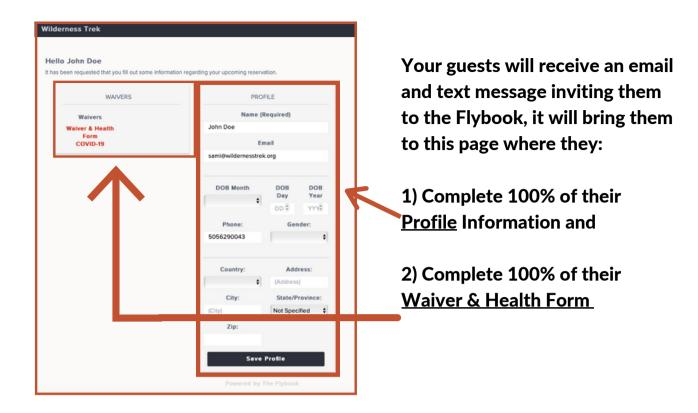
Invite Students!





2) Enter Participant's First and Last Name, Press "Add Guest!"





It is important to note that the total price of your program is based off of the minimum # of participants in your group stated in your contract. If this number changes, the price will change too.

CONTACT MIKE IF YOUR GROUP TOTAL IS LARGER THAN THE PROJECTED GROUP MINIMUM

For payments submitted via check, please send to:

Wilderness Trek 1003 Shell Ave. Midland, TX 79705

If you have any questions regarding The Flybook registration system, please contact Mike - mike@wildernesstrek.org

FAQ's

What's your base camp address?

Wilderness Trek 11 NM-50 Glorieta, NM 87535

What is Wilderness Trek all about?

We use adventure as a spiritual catalyst in order to help teens, young adults and families grow into the people God calls each of them to be. As Colossians 1:27 says, "to make known..the glorious riches of this mystery, which is Christ in you, the hope of glory."

What are the goals of Wilderness Trek?

Our goal is to prepare people and teach them the skills they need to be lifelong followers of Christ and lovers of God's creation so that they may positively impact their families, community and everyone they come in contact with. Every one of our programs focuses on helping people grow spiritually as well as leaders through four key elements: Connect, Grow, Experience, and Challenge.

Where do your programs take place?

The majority of our programs take place in Northern New Mexico around Santa Fe, Taos, and Red River, NM. Some programs also take place just over the border in Southern Colorado and even a few just to the northwest in Moab, UT.

How long has Wilderness Trek been around?

Wilderness Trek began in 1976 when a youth minister named Bobby Woods took 21 9th grade students into the mountains around Gunnison, CO. From the beginning many dedicated people invested themself and their resources into helping Trek grow. In 1986 Mr. Woods sold the Wilderness Trek concept to a non-profit board of directors making it possible for Wilderness Trek to become a full 501c3 non-profit organization with a board of directors for oversight. Since that time we have worked with many organizations such as Woods and Trails, The Christian Adventure Company, Wilderness Expeditions, and Glorieta Adventure Camps.

Are you the same group from Salida, CO years ago?

Yes. For over 25 years we operated in Salida, Co. In 2012 we moved to Northern New Mexico and started partnering with Glorieta Adventure Camps in 2018. Wilderness Expeditions who is a fellow friend in outdoor ministry still operates out of Salida, CO today.

Are you a part of Glorieta Adventure Camps?

No, we are a separate 501C3 that partners with Glorieta Camps in order to accomplish more ministry. While we are blessed to be associated with Glorieta, we are a separate organization. Think of us as the Starbucks inside a Target.

What mountain will we climb?

Because we now work with each group leader to custom design meaningful experiences that fit each group's needs, abilities, and group size this is a hard one to answer directly. We work with over half a dozen National Forest areas and have permits in New Mexico, Colorado and Utah. Program destinations are chosen one week before each program and factor in group type, group ability, trail availability, forest closures, weather, and several other factors.

I'm a group leader, how do I pay my balance?

Please refer to "The Flybook Registration" section of the Leader Handbook. You will receive a confirmation email from The Flybook that includes a link to your account that shows your balance. It also has all of your paperwork (except for the Doctor's Release form).

I'm an individual, how do I pay my balance?

If you are coming on one of our individual trips then you should have received a confirmation email once you signed up for your program. The link to The Flybook registration is in that email and you can pay your balance and sign your waiver there. If you are an individual coming with a group, then please get with your group leader. Depending on how your group is set up, you may pay your group leader or pay us directly. Your group leader will help guide you through the process.

What should I do about dietary restrictions/food allergies?

It is important that you let us know of all food allergies and dietary restrictions as soon as possible. We start planning trail and base camp meals two weeks before you arrive at base camp. Everyone is prompted to report these on their health form attached to the waiver. If you already know of restrictions please send us an email.

What should I do with my medications OR my student's medications?

If you have prescription medications or need help with their medications there are a few things you can do to make sure that student is well taken care of. 1) Make sure the medication is clearly labeled with their name. 2) Make sure it is clearly labeled with the dosage amount and times. 3) Be sure to communicate to Wilderness Trek any special instructions or information they may need to know. *Wilderness Trek does not take up or give out medications, but does need to be alerted each time students take their medication.

If we are flying, what airport should we fly into, and do you provide a shuttle?

Santa Fe Regional Airport (40 minutes from base camp) or Albuquerque International Sunport (60 minutes from base camp) are the two nearest airports. <u>Group Program</u>-We do provide a shuttle service for an additional cost. \$400/15 passenger van (round trip) for the ABQ Airport and \$150/15 passenger van (round trip) for the Santa Fe Airport. <u>Individual Program</u>-Fly to the Albuquerque International Sunport. Your shuttle is provided in your price. Arrive no later than 2 pm on the program start date. We will bring you back to the airport at 8 am on the program end date.

What do we do when we arrive at the Glorieta Base Camp?

There may or may not be someone attending the gate. Either way, give us a call when you arrive and we'll meet you at the entrance. The base camp is a big place so it is nice to have an escort across campus. 505-629-0043

What are the facilities like at base camp?

Our base camp at Glorieta Camps is an awesome place and we're so blessed to operate there! We have access to lodges, rustic cabins, and some activities. The minute you step on base camp, we cover all food and lodging. You will have access to restrooms, showers, and depending upon your preference and our capacity you will be sleeping in a bunk room or in a tent.

Will there be cell phone service at base camp or in the back country?

There is cell service at base camp, but the quality between carriers can vary. Verizon gets the best coverage. There is no service in the back country. Our staff carries satellite communication devices and are in contact with our base camp staff every day.

Will I have access to WiFi at base camp?

Some of the lodges at base camp have WiFi and some don't. If a leader needs WiFi, we can get you access. Students will not be provided WiFi access.

Should I or my students bring cash for anything?

Students are welcomed to bring extra cash for our base camp store or other miscellaneous items. Our base camp store also accepts credit card and debit cards.

What does training for the guides look like?

We begin each summer with two weeks of staff training. Those weeks are packed with trips, activity specific training, Bible studies, policies review, a 14 hour Wilderness First Aid certifications, LNT training, Child protection and abuse awareness training, background checks, bonding, and a little rest. Training doesn't end when trips begin. We continue to strategically pair guides together, hold regular training, and reassess each guide's knowledge to continue their education.

Can we tip our Wilderness Trek guides?

Absolutely! Our wilderness guides selflessly serve and backpack week in and week out for 10 full weeks. Tipping our guides is a great way to bless them during their time here. They are the hands and feet of our ministry. We highly encourage you to consider tipping your guides.

We're going whitewater rafting; should we tip those guides?

Yes. We partner with New Mexico River Adventures for whitewater trips. They are an awesome company with great guides (best in New Mexico)! Tipping your whitewater guide \$5-\$10 per person is the average rate. Please help us treat NMRA and their guides well.

I'm a group leader. How many adult leaders should I bring?

One per trail group is all that is needed but here are a few ways to think about it. You will want invested adults to help your students take their lessons and experiences home. A Wilderness Trek program can be life changing and culture building. The right adult leaders can help bring those things back from the trip. You don't want an adult to ruin the trip. Youth are sometimes more adaptable than adults so make sure you bring leaders who are excited to be on the trip and capable to enjoy the trip and its challenges.

Do the adult leaders count as part of the final number of participants & the price?

Yes they do. Everyone who will be going on a Wilderness Trek program from your group counts in the cost as well as the total group size. The same great experience, equipment and life changing trip will be provided to the leaders as is for the students.

What do the adult leaders do on a group Wilderness Trek program?

If you come with some type of youth group as an adult you have one of the best jobs around! Your role as an adult leader is to develop positive relationships, encourage your group, provide wisdom, and be a positive role model in all you do. Because each teen trip is designed with teens in mind, this means that meals, experiences, and bible studies are all designed around what teens most need. Your role is to be a friend and encourager for the teens. Your role is NOT to supervise, make decisions, take control, be critical, talk negatively or to set a bad example in any way. ADULTS WHO MUST BE IN CONTROL OF EVERY SITUATION ARE NOT ENCOURAGED TO GO ON WILDERNESS TREK AS A GROUP LEADER. Group Programs are about the teens, not the adults.

We define a group leader as anyone over 20 years old that comes with a teen group.

What else goes on at Glorieta Adventure Camps?

So much... Glorieta Adventure camps operate their own Family Camp, Day Camp, Group Camp (for youth groups), Conferences, Retreats, Free Minister Retreats, Races, and Events. Checkout their website for more info about this other great organization!

I am dropping off my child for their individual program, is there a place I can stay nearby while they are participating in the program?

Yes. Please refer to the Travel Guide on our website.

Do I need to be in shape to go on a Wilderness Trek program?

Hiking in the mountains, backpacking, rappelling, rock climbing and many of the events we offer require participants to challenge themselves. Doing anything at 8,000-12,000ft to people from lower elevations is sometimes difficult. We recommend people start walking, working out or being active before their trip and be "in shape". If you cannot walk 3 miles without stopping on flat ground, you will most likely struggle with a 40-60lb backpack at altitude on uneven ground. While we strive to make every trip attainable for "the average person" and keep our activities appropriate, the reality in some people underestimate the challenge and struggle. Traveling through the mountains is hard (that's the point!). Wilderness Trek is not for everyone but for those wanting a challenge it is a life changing experience.

What about safety and emergency facilities?

Safety is our top priority. All of our full time staff and summer staff have been certified in Child protection and abuse awareness training and have had over 150 hours of specific training and background checks before they work. Our trail staff also all carry at least a Wilderness First Aid certification which is a 14 hour course as well as training in our emergency operations protocols and policies. The closest medical facility is less than 6 miles away in Pecos, NM with major hospitals located 20 minutes away in Santa Fe, NM. Additionally all of our trips carry satellite communication devices and check in with base camp operations every day no matter where they are. In the event of an emergency these devices also allow us to connect with emergency services quickly from anywhere in the world and at all times.

Can I volunteer with Wilderness Trek?

Yes! Volunteers are a huge blessing to our ministry. We can accept some volunteers around our base camp helping with things like cooking, cleaning, maintenance projects, trail building and office administration. Every volunteer must pass a background check and go through a Child protection and abuse awareness training. Unfortunately we cannot let volunteers go on trail with groups or lead any activity that requires certifications or training such as rock climbing.

Attachments

WILDERNESS TREK CHRISTIAN CAMP, INC.

Doctor Release

Should this application and agreement or any wording found herein be altered, it will not be accepted and the participant will not be allowed to participate in WTCC's programs and activities.

Participant Information (please print)

Name:		Age:D(OB:
	, Middle, Last)		
Address:	City:	State:	Zip:
Phone: (
Physician Evaluation: A licensed programs and activities. This form			
Participation in WTCC's programs WTCC programs Participants will be remote locations where traditional savailable. WTCC programs' activite rappelling, rock climbing, multiple overnight camping at high elevation programs and activities are conduct including but not limited to: deserts weather conditions where readily aveconsidered in evaluating a Participation	she subject to prolonged exposure of shelter facilities, medical resources ies may include but may not be limited days of hiking at elevations betweens, camping in arid or desert conditued in remote outdoor locations in use, canyons, and at altitudes exceeding vailable medical care cannot be ass	ver multiple days to the or modern convenience ited to the following: ten 5,000 and 14,500 fer ions, canyoneering, etcaninhabited or sparselying 7,000 feet that experienced. This information	e elements in ces will not be backpacking, cet, rafting, c. WTCC's populated areas crience extreme
I hereby affirm that upon examin no restrictions or limitations to pa	_		ipant, there are
Signed:		Date:	
Licensed Ph Name:		er: () -	
Office Address:			
Email:			

Wilderness Trek Program - Group Roster

Name	Age	DOB	Email Address	Phone Number